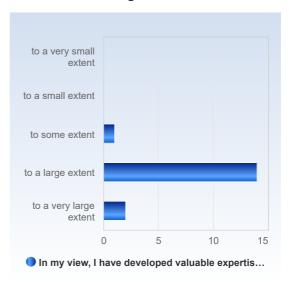


5HD000, 2QA236 Public Health Response in Disasters Spring 2023

Respondents: 24 Answer Count: 17 Answer Frequency: 70.83%

In my view, I have developed valuable expertise/skills during the course.

In my view, I have developed valuable expertise/skills during	
the course.	Number of responses
to a very small extent	0 (0.0%)
to a small extent	0 (0.0%)
to some extent	1 (5.9%)
to a large extent	14 (82.4%)
to a very large extent	2 (11.8%)
Total	17 (100.0%)

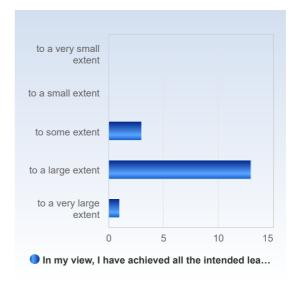


	Mean	Standard Deviation	Coefficient of Variation	Min	Lower Quartile	Median	Upper Quartile	Max
In my view, I have developed valuable expertise /skills during the								
course.	4.1	0.4	10.6 %	3.0	4.0	4.0	4.0	5.0



In my view, I have achieved all the intended learning outcomes of the course.

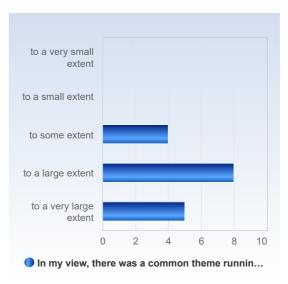
In my view, I have achieved all the intended learning outcomes	
of the course.	Number of responses
to a very small extent	0 (0.0%)
to a small extent	0 (0.0%)
to some extent	3 (17.6%)
to a large extent	13 (76.5%)
to a very large extent	1 (5.9%)
Total	17 (100.0%)



	Mean	Standard Deviation	Coefficient of Variation	Min	Lower Quartile	Median	Upper Quartile	Max
In my view, I have achieved all the intended learning outcomes of the			10.5%			4.0		
course.	3.9	0.5	12.5 %	3.0	4.0	4.0	4.0	5.0

In my view, there was a common theme running throughout the course – from learning outcomes to examinations.

In my view, there was a common	
theme running throughout the	
course – from learning outcomes to	
examinations.	Number of responses
to a very small extent	0 (0.0%)
to a small extent	0 (0.0%)
to some extent	4 (23.5%)
to a large extent	8 (47.1%)
to a very large extent	5 (29.4%)
Total	17 (100.0%)



	Mean	Standard Deviation	Coefficient of Variation	Min	Lower Quartile	Median	Upper Quartile	Max
In my view, there was a common theme running throughout the course – from learning outcomes to examinations.	4.1	0.7	18.4 %	3.0	4.0	4.0	5.0	5.0



Total

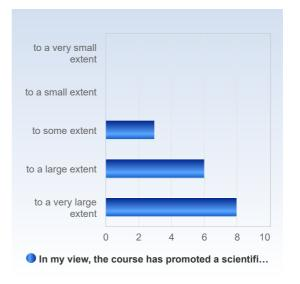
In my view, the course has promoted a scientific way of thinking and reasoning (e.g. analytical and critical thinking, independent search for and evaluation of information).

17 (100.0%)

In my view, the course has promoted a scientific way of thinking and reasoning (e.g. analytical and critical thinking, independent search for and evaluation of information).

to a very small extent
to a small extent
to some extent
to alarge extent
to a very large extent

8 (47.1%)

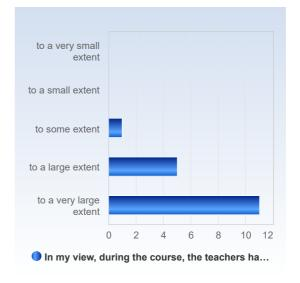


	Mean	Standard Deviation	Coefficient of Variation	Min	Lower Quartile	Median	Upper Quartile	Max
In my view, the course has promoted a scientific way of thinking and reasoning (e.g. analytical and critical thinking, independent search for and evaluation								
of information)	4.3	0.8	18 0 %	3.0	4.0	4.0	5.0	5.0



In my view, during the course, the teachers have been open to ideas and opinions about the course's structure and content.

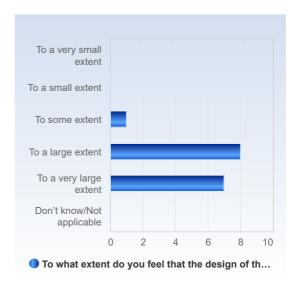
In my view, during the course, the teachers have been open to	
ideas and opinions about the	
course's structure and content.	Number of responses
to a very small extent	0 (0.0%)
to a small extent	0 (0.0%)
to some extent	1 (5.9%)
to a large extent	5 (29.4%)
to a very large extent	11 (64.7%)
Total	17 (100.0%)



	Mean	Standard Deviation	Coefficient of Variation	Min	Lower Quartile	Median	Upper Quartile	Max
In my view, during the course, the teachers have been open to ideas and opinions about the course's structure and content.	4.6	0.6	13.5 %	3.0	4.0	5.0	5.0	5.0
COITIGITE.	7.0	0.0	10.0 /0	3.0	7.0	5.0	5.0	5.0

To what extent do you feel that the design of the course was appropriate to the intended learning outcomes?

To what extent do you feel that the design of the course was appropriate to the intended learning outcomes?	Number of responses
To a very small extent	0 (0.0%)
To a small extent	0 (0.0%)
To some extent	1 (6.2%)
To a large extent	8 (50.0%)
To a very large extent	7 (43.8%)
Don't know/Not applicable	0 (0.0%)
Total	16 (100.0%)

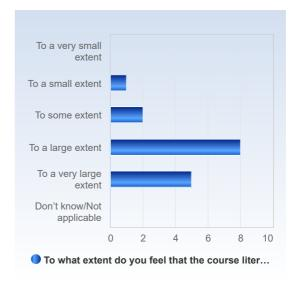


	Mean	Standard Deviation	Coefficient of Variation	Min	Lower Quartile	Median	Upper Quartile	Max
To what extent do you feel that the design of the course was appropriate to the intended learning outcomes?	4.4	0.6	14.2 %	3.0	4.0	4.0	5.0	5.0



To what extent do you feel that the course literature supported your learning?

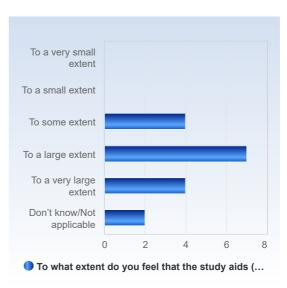
To what extent do you feel that the course literature supported	
_your learning?	Number of responses
To a very small extent	0 (0.0%)
To a small extent	1 (6.2%)
To some extent	2 (12.5%)
To a large extent	8 (50.0%)
To a very large extent	5 (31.2%)
Don't know/Not applicable	0 (0.0%)
Total	16 (100.0%)



	Mean	Standard Deviation	Coefficient of Variation	Min	Lower Quartile	Median	Upper Quartile	Max
To what extent do you feel that the course literature supported your learning?	4.1	0.9	21.0 %	2.0	4.0	4.0	5.0	5.0

To what extent do you feel that the study aids (computer programmes, internet, models, equipment and other material) helped you achieve the intended learning outcomes?

To what extent do you feel that the study aids (computer programmes, internet, models, equipment and other material) helped you achieve	
the intended learning outcomes?	Number of responses
To a very small extent	0 (0.0%)
To a small extent	0 (0.0%)
To some extent	4 (23.5%)
To a large extent	7 (41.2%)
To a very large extent	4 (23.5%)
Don't know/Not applicable	2 (11.8%)
Total	17 (100.0%)

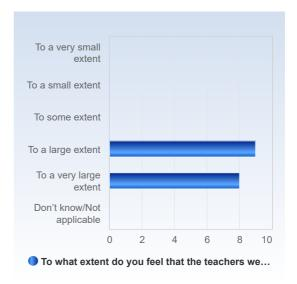




	Mean	Standard Deviation	Coefficient of Variation	Min	Lower Quartile	Median	Upper Quartile	Max
To what extent do you feel that the study aids (computer programmes, internet, models, equipment and other material) helped you achieve the intended								
learning outcomes?	4.2	1.0	22.9 %	3.0	4.0	4.0	5.0	6.0

To what extent do you feel that the teachers were able to support your learning during the course?

To what extent do you feel that the teachers were able to support your learning during the course?	Number of responses
To a very small extent	0 (0.0%)
To a small extent	0 (0.0%)
To some extent	0 (0.0%)
To a large extent	9 (52.9%)
To a very large extent	8 (47.1%)
Don't know/Not applicable	0 (0.0%)
Total	17 (100.0%)

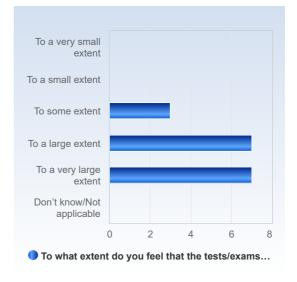


	Mean	Standard Deviation	Coefficient of Variation	Min	Lower Quartile	Median	Upper Quartile	Max
To what extent do you feel that the teachers were able to support your learning during								
the course?	4.5	0.5	11.5 %	4.0	4.0	4.0	5.0	5.0



To what extent do you feel that the tests/exams were appropriately designed with respect to the intended learning outcomes?

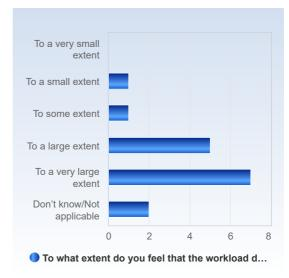
To what extent do you feel that the	
tests/exams were appropriately	
designed with respect to the	
intended learning outcomes?	Number of responses
To a very small extent	0 (0.0%)
To a small extent	0 (0.0%)
To some extent	3 (17.6%)
To a large extent	7 (41.2%)
To a very large extent	7 (41.2%)
Don't know/Not applicable	0 (0.0%)
Total	17 (100.0%)



	Mean	Standard Deviation	Coefficient of Variation	Min	Lower Quartile	Median	Upper Quartile	Max
To what extent do you feel that the tests/exams were appropriately designed with respect to the intended learning	4.0		47.00		4.0	4.0	5.0	
outcomes?	4.2	0.8	17.8 %	3.0	4.0	4.0	5.0	5.0

To what extent do you feel that the workload during the course was reasonable in relation to the extent of the course/number of credits awarded?

To what extent do you feel that the workload during the course was reasonable in relation to the extent of the course/number of credits awarded?	Number of responses
To a very small extent	0 (0.0%)
To a small extent	1 (6.2%)
To some extent	1 (6.2%)
To a large extent	5 (31.2%)
To a very large extent	7 (43.8%)
Don't know/Not applicable	2 (12.5%)
Total	16 (100.0%)

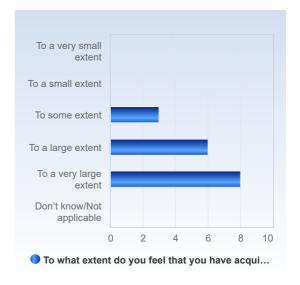


	Mean	Standard Deviation	Coefficient of Variation	Min	Lower Quartile	Median	Upper Quartile	Max
To what extent do you feel that the workload during the course was reasonable in relation to the extent of the course/number of								
credits awarded?	4.5	1.0	23.0 %	2.0	4.0	5.0	5.0	6.0



To what extent do you feel that you have acquired applicable and relevant theoretical knowledge?

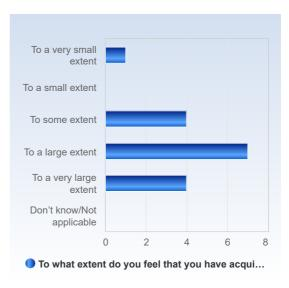
To what extent do you feel that you have acquired applicable and	
relevant theoretical knowledge?	Number of responses
To a very small extent	0 (0.0%)
To a small extent	0 (0.0%)
To some extent	3 (17.6%)
To a large extent	6 (35.3%)
To a very large extent	8 (47.1%)
Don't know/Not applicable	0 (0.0%)
Total	17 (100 0%)



	Mean	Standard Deviation	Coefficient of Variation	Min	Lower Quartile	Median	Upper Quartile	Max
To what extent do you feel that you have acquired applicable and relevant theoretical								
knowledge?	4.3	0.8	18.0 %	3.0	4.0	4.0	5.0	5.0

To what extent do you feel that you have acquired applicable and relevant practical skills?

To what extent do you feel that you have acquired applicable and relevant practical skills?	Number of responses
To a very small extent	1 (6.2%)
To a small extent	0 (0.0%)
To some extent	4 (25.0%)
To a large extent	7 (43.8%)
To a very large extent	4 (25.0%)
Don't know/Not applicable	0 (0.0%)
Total	16 (100.0%)





	Mean	Standard Deviation	Coefficient of Variation	Min	Lower Quartile	Median	Upper Quartile	Max
To what extent do you feel that you have acquired applicable and relevant practical								
skills?	3.8	1.0	27.5 %	1.0	3.0	4.0	4.5	5.0